EOPS FULL-TIME TENURE TRACK COUNSELOR











Funding Request* EOPS - 20% **SEAP - 55% Fund 1 – 25%** *Was approved for 2020-21 but was pulled due to COVID









Mission

EOPS was the first social justice program at the community college level to address the issues of access, equity, and completion at the state level; acting as a gateway for financial and social mobility.







Background









Faculty Assignments

1 - 50% EOPS Counseling, 50% EOPS & CARE Coordination

Since 2016 we have been approved for additional adjunct EOPS counseling hours. These hours fluctuate from year to year, depending on funding and availability. Since it is not consistent year to year, it becomes challenging to do program development.

For 2020-21:

- 1 reassigned time 8 14 hours a week
- 1 reassigned time 9 hours a week
- 1 adjunct 6 hours a week





Cañada College



Program Goals











Increase EOPS Enrollment

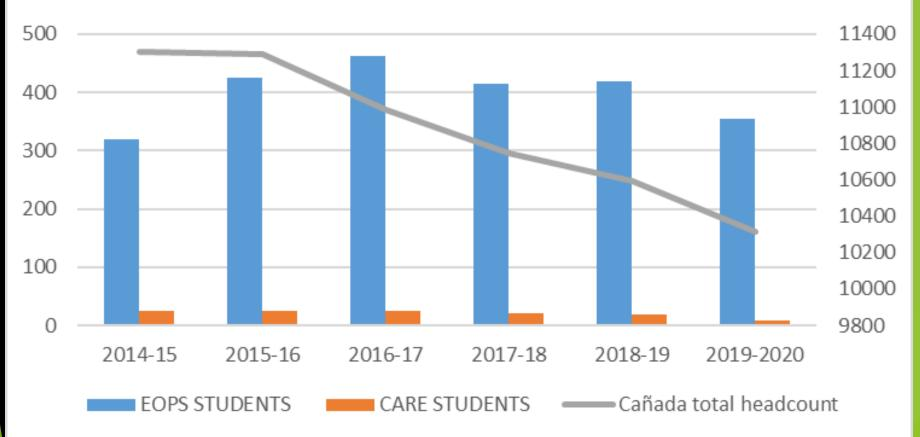









EOPS and CARE Student Count Unduplicated 2014-2020





Key Findings:

- EOPS students tend to be slightly older than the comparison group
- EOPS students perform better academically with higher course success, course retention, Fall to Spring persistence, and Dean's List attainment
- EOPS students are far more likely to attain a degree or certificate than the comparison group

Table 3 Ethnicity by EOPS Status						
Ethnicity	EOPS		Comparisor			
Number	826		268			
Asian	29	3.5%	18	6.7%		
Black - Non-Hispanic	51	6.2%	16	6.0%		
Filipino	5	0.6%	1	0.4%		
Hispanic/Latino	614	74.3%	164	61.2%		
Multiracial	15	1.8%	12	4.5%		
Pacific Islander	21	2.5%	9	3.4%		
Unreported	43	5.2%	17	6.3%		
White Non-Hispanic	48	5.8%	31	11.6%		
Source: SAP universe Student History						

Source: SAP universe Student History

Table 5: Course Outcomes by EOPS Status						
	EOPS		Comparison			
Number	826		268			
Enrollment	9,842		1,209			
Success	6,784	68.9%		546	45.2%	
Retention	8,214	83.5%		832	68.8%	

Note: Total course enrollment includes all courses a student took from Fall 2009 through Fall 2014,

regardless of a student's EOPS status during that term.

Source: SAP universe Student History

Table 6: Fall to Spring Persistence by EOPS Status

	EOPS	Comparison			
Number	826	268			
Fall to Spring Persistence	82.7%	44.8%			
Source: SAP universe Student History					

Table 8: Awards by EOPS Status

· · · · · · · · · · · · · · · · · · ·					
Awards	EOPS		Comparison		
Number	826		268		
Any Award	213	25.8%	6	2.2%	
Certificate	146	17.7%	3	1.1%	
Degree	148	17.9%	4	1.5%	


Source: SAP universe Student History



EOPS Extended Opportunity Program and Service







Expand programming





ARE

C



Comprehensive Counseling











Follow up

Financial

Foster Youth

EOPS COUNSELOR

Career

Academic

Dreamers

Goal setting

Personal









Provide more stability to the program and students







EOPS Budget & Funding Request

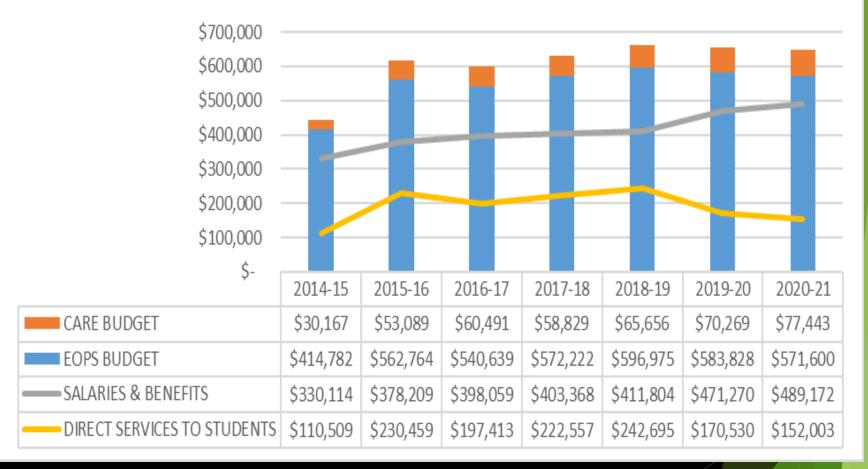








EOPS and CARE Budgets 2014 - 2020



E





Funding Request EOPS - 20% SSSP - 55% Fund 1 - 25%

Salary and Benefits		2018-19		Estimated 2019-20		
EOPS	20% \$	25,262.93	\$	24,811.34	\$	24,811.34
SSSP/SEAP	55% \$	69,473.06	\$	28,909.10	\$	90,136.88
Fund 1 (Match)	25% 5	31,578.66	\$	9,636.28	\$	-
	100%	126,314.65	\$	63,356.72	\$	114,948.22



EOPS













